## A tailored organometallic gelator with enhanced amphiphilic character and structural diversity of gelation<sup>†</sup>

Thorsten Klawonn,<sup>*a*</sup> Andreas Gansäuer,<sup>\**a*</sup> Iris Winkler,<sup>*a*</sup> Thorsten Lauterbach,<sup>*a*</sup> Dieter Franke,<sup>*a*</sup> Roeland J. M. Nolte,<sup>*b*</sup> Martin C. Feiters,<sup>*b*</sup> Hans Börner,<sup>*c*</sup> Jens Hentschel<sup>*c*</sup> and Karl Heinz Dötz<sup>\**a*</sup>

Received (in Cambridge, UK) 1st February 2007, Accepted 14th March 2007 First published as an Advance Article on the web 27th March 2007 DOI: 10.1039/b701565h

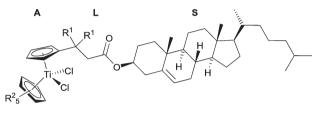
A cholesterol-appended titanocene gelator was synthesised which forms twisted fibers able to gelate a variety of solvents of different polarity as demonstrated by spectroscopic and microscopic techniques.

The development of novel structures and materials based on the gelation of solvents by low molecular mass gelators (LMGs) is a rapidly expanding area of interdisciplinary research. However, a rational structural design of LMGs still remains a major challenge.<sup>1–5</sup> A promising approach is based on the concept of ALS gelators.<sup>2,4–7</sup> These compounds consist of an aromatic unit (A) connected *via* a linker (L) to a steroidal entity (S), typically cholesterol. So far, only a very limited number of ALS gelators have emerged that are able to gelate a variety of solvents of different polarity.<sup>7</sup>

Here, we report our preliminary results on a novel amphiphilic organometallic ALS gelator based on a metallocene. It is known that incorporation of an apolar ferrocene or even the charged ferrocenium moiety into ALS type molecules does not result in gelation as documented for a number of solvents.<sup>8</sup> Our approach is based on the replacement of the apolar aromatic system by a polar titanocene unit that is able to strongly interact through its Lewisacidic site with polar solvents which may result in the gelation of these solvents as well as in unusual structural motifs in the final gel. This may lead to an improvement with respect to previous work published in the literature.<sup>2,4-8</sup> Three cholesterol containing titanocenes shown in Fig. 1 have been synthesised by the recently established modular route.9 It turned out that the substitution pattern around the titanocene unit is crucial for the gelation abilities of the complexes. Complex 1 containing the cyclopentadienyl ligand and the geminal methyl groups represents an excellent gelator for a variety of customary solvents as summarized in Table 1; in fact, it acts as a "supergelator"<sup>7</sup> with a critical

<sup>b</sup>Institute for Molecules and Materials, Radboud University Nijmegen, 1 Toernooivield, 6525 ED Nijmegen, The Netherlands.

E-mail: r.nolte@science.ru.nl; m.feiters@science.ru.nl;



**1**:  $R^1 = CH_3$ ,  $R^2 = H$ ; **2**:  $R^1$ ,  $R^1 = (CH_2)_5$ ,  $R^2 = H$ ; **3**:  $R^1 = CH_3$ ,  $R^2 = CH_3$ .

Fig. 1 Steroid-modified titanocene complexes studied for gelation abilities (see ESI for details).

gelation concentration of < 1 wt% for toluene, benzene, ethyl acetate and acetone. Complex 1 represents a second rare example of organometallic low molecular mass gelators.<sup>11</sup>

The cyclohexylidene derivative 2 requires distinctly higher concentrations for gelation to take place, which, however, are too high to be of practical use. Permethylation of the terminal cyclopentadienyl ring as in 3 results in a complete loss of the gelating ability which clearly indicates the role of the titanocene moiety in the gelation process. This conclusion is strongly supported by the analysis of temperature-dependent <sup>1</sup>H-NMR spectra of the gels of 1. In C<sub>6</sub>D<sub>6</sub> at room temperature the experiments display strongly broadened signals of the cholesterol moiety and slightly less broadened resonance absorptions for the cyclopentadienyl ligands (see ESI).<sup>‡</sup> All these signals sharpen significantly with increasing temperature, indicating a partial deaggregation. This temperature dependence is reversible; upon cooling the initial spectra are observed again. The cholesterol moiety is able to induce "supramolecular chirality"<sup>12</sup> in the process of gelation as demonstrated by the CD-spectra of 1 (1.5 wt% in di-n-butyl ether) in the gel state (see ESI). A distinct CD-effect is observed with an exciton coupling intersecting the x-axis at a maximum absorption of  $\lambda_{max} = 249$  nm which can be assigned to the  $\pi$ - $\pi$ \* transition in the titanocene moiety as concluded from a comparison with the UV-Vis spectra of Cp2TiCl2. Upon warming,

 Table 1
 Gelation ability of 1 (further solvents and details are given in ESI)

Solvent	$cgc^a$ [wt%]	$T_{\text{gel}}^{\ b}$ [°C] 1.5 wt%	Appearance
C <sub>6</sub> H <sub>6</sub>	0.6	53–56	transparent
$CH_2Cl_2$	4.0	$-10^{c}$	transparent
CH <sub>3</sub> COCH <sub>3</sub>	0.8	40-44	turbid
CH <sub>3</sub> SOCH <sub>3</sub>	1.5	53-58	turbid
<sup>a</sup> Critical gela	tion concentra	tion. <sup>b</sup> Gel-sol tran	sition tempera-

"Critical gelation concentration." Gel-sol transition temperature.  $^{10,11}c$  4 wt%.


<sup>&</sup>lt;sup>a</sup>Kekulé-Institut für Organische Chemie und Biochemie, Gerhard-Domagk-Str. 1, 53121 Bonn, Germany. E-mail: andreas.gansaeuer@unibonn.de; doetz@uni-bonn.de; Fax: +49228 73 4760; +49228 73 5813; Tel: +49 228 73 2800; +49 228 73 5608

Fax: +31 24 365 2929; +31 24 365 2929;

Tel: +31 24 365 2143; +31 24 365 2016

<sup>&</sup>lt;sup>c</sup>Max-Planck-Institute of Colloids and Interfaces, Am Mühlenberg 1, 14424 Potsdam-Golm, Germany. E-mail: hans.boerner@mpikg.mp.de; Fax: +49 331 567 9502; Tel: +49 331 567 9552

<sup>†</sup> Electronic supplementary information (ESI) available: Sample preparations, CD-, TEM-, cryo-SEM-equipment, temperature dependent NMR, further EM-images. See DOI: 10.1039/b701565h



**Fig. 2** TEM (upper panels) and cryo-SEM (lower panels) images of 1 (1.5 wt%) in toluene (left) and acetone (right).

the CD-effect decreases thermoreversibly<sup>13</sup> until the sol is CDsilent at 85 °C. The results obtained from both spectroscopic techniques consistently reveal the occurrence of self-assembly and supramolecular chirality within the gel induced by the chiral centers present in the steroid part.

Transmission electron microscopy (TEM) images of dried gels of **1** in toluene and acetone (Fig. 2, upper panels) reveal that for both solvents a fibrous network, typical for gels of low molecular mass gelators, is formed. However, the networks differed significantly in their dimensions: in toluene, long twisted architectures with a diameter of 65–105 nm consisting of intertwined fibers (15–35 nm) are generated that aggregate to form helices fringing out at the end. In contrast, in acetone, the twists are considerably shorter (6–10  $\mu$ m) but noticeably thicker (600–900 nm).

Cryo-scanning electron microscopy (cryo-SEM, Fig. 2 lower panels) was applied as a direct mild method to examine the 3D gel structure in the presence of the frozen solvent. Thus, the effects of drying of the wet gels necessary for TEM could be investigated. The overall appearances of the TEM and cryo-SEM pictures were quite similar which demonstrates that the drying process does not affect significantly the gel network.

AFM images of dried samples of **1** obtained from toluene unambiguously revealed the helicity of the three-dimensional network with intertwining and fringing of the fibers. Mostly, the twists were left-handed (M); nevertheless some right-handed strands (P) are also apparent. Both helical forms are depicted in Fig. 3. The concomitant occurrence of both left- and right-handed helices is a common feature of ALS gelators and, for example, has also been observed for anthracene- and azobenzene-derived gelators.<sup>6,7</sup> In summary, our results demonstrate that an organometallic functionality such as the titanocene unit in **1** can substitute the classical arene moiety in ALS gelators. The structural data for **1** are compatible with the aggregation model proposed for ALS gelators by Weiss<sup>6</sup> and Shinkai.<sup>7</sup> Thus, we




Fig. 3 AFM-image of 1 in toluene (1.5 wt%).

suggest a similar stacking model for the cholesterol moieties through van der Waals interactions responsible for the formation of the archetypal spiral staircase. As a consequence, the titanocene units are shifted towards the periphery of the helix and thus may be responsible for the interactions with the solvent. The elementary fibers further intertwine to generate hierarchically defined structures as documented by the microscopic techniques.

This work was supported by the DFG (SFB 624) and is dedicated to Prof. Ulrich Schubert on the occasion of his 60th birthday.

## Notes and references

‡ Experimental data, sample preparation, further EM-images, CD-, TEM-, cryo-SEM-, AFM-equipment and methods are given in ESI.

- Some recent publications on low molecular weight gelators: (a) Molecular Gels: Materials with Self-Assembled Fibrillar Networks, ed. R. G. Weiss and P. Terech, Springer, Heidelberg, 2006; (b) Top. Curr. Chem., 2005, 256 (Low Molecular Mass Gelators); (c) A. R. Hirst, D. K. Smith, M. C. Feiters and H. P. M. Geurts, Chem. Eur. J., 2004, 10, 5901; (d) A. L. Estroff and A. D. Hamilton, Chem. Rev., 2004, 104, 1201; (e) P. Terech and R. G. Weiss, Chem. Rev., 1997, 97, 3133; (f) K. Yoza, N. Amanokura, Y. Ono, T. Akao, H. Shinomori, M. Takeuchi, S. Shinkai and D. N. Reinhoudt, Chem. Eur. J., 1999, 5, 2722; (g) J. H. van Esch and B. L. Feringa, Angew. Chem., Int. Ed., 2000, 39, 2263; (h) T. Brotin, R. Utermöhlen, F. Fages, H. Bouas-Laurent and J. P. Desvergne, J. Chem. Soc., Chem. Commun, 1991, 416.
- 2 M. George and R. G. Weiss, Acc. Chem. Res., 2006, 39, 489.
- 3 J. van Esch, S. De Feyter, R. M. Kellogg, F. de Shryver and B. L. Feringa, *Chem. Eur. J.*, 1997, **3**, 1238.
- 4 M. Žinić, F. Vögtle and F. Fages, Top. Curr. Chem., 2005, 256, 39.
- 5 K. J. C. van Bommel, C. van der Pol, I. Muizebelt, A. Friggeri, A. Heeres, A. Meetsma, B. L. Feringa and J. van Esch, *Angew. Chem.*, *Int. Ed.*, 2004, 43, 1663.
- 6 Y.-C. Lin, B. Kachar and R. G. Weiss, J. Am. Chem. Soc., 1989, 111, 5542.
- 7 K. Murata, M. Aoki, T. Suzuki, T. Harada, H. Kawabata, T. Komori, F. Ohseto, K. Ueda and S. Shinkai, J. Am. Chem. Soc., 1994, 116, 6664.
- 8 J. C. Medina, I. Gay, Z. Chen, L. Echegoyen and G. W. Gokel, J. Am. Chem. Soc., 1991, 113, 365.
- 9 A. Gansäuer, D. Franke, T. Lauterbach and M. Nieger, J. Am. Chem. Soc., 2005, 127, 11622.
- 10 A. Takahashi, M. Sakai and T. Kato, Polym. J., 1980, 12, 335.
- 11 G. Bühler, C. M. Feiters, J. M. R. Nolte and K. H. Dötz, Angew. Chem., Int. Ed., 2003, 42, 2494.
- 12 Supranolecular Chirality, ed. M. Crego-Calama and D. N. Reinhoudt, Top. Curr. Chem., 2006, 265.
- 13 Sol-gel phase transition monitored by CD: G. Gottarelli, G. P. Spada and E. Castiglioni, in ref. 1(*a*), p. 431.